

IDL Series Filter Housings

- Single Cartridge Housings Accept Double Open End, RF and 1001 Style Filters
- All Stainless Steel Materials of Construction
- Accepts 1 in (2.54 cm), 4 in (10.2 cm), 10 in (25.4 cm), 20 in (50.8 cm), and 30 in (76.2 cm) Lengths
- V-Band Clamp Features a Quick Opening T-Handle
- Variety of Inlet/Outlet Sizes and O-ring Seal Options Offered
- · Optional Mounting Brackets Available

Housing Specifications

Design Ratings1:

V-band Clamp Design: 260 psig (17.9 bar) @ 100°F (40°C)

200 psig (13.8 bar) @ 300°F (150°C) 114 psig (7.9 bar) @ 347°F (175°C)²

NOTE: Above ratings apply to housing only. Cartridge and housing O-ring selection may impose different and narrower limitations.

Materials of Construction:

Head: 316L Stainless Steel Bowl: 316 Stainless Steel

Connections:

Inlet/Outlet: %" NPT, 1" NPT, %" BSPT, 1" BSPT,

1" BSPP

Flange Option: 150 lb. ANSI raised face

flanges or BS4504 flanges available

for 1" IDL Housings

Vent/Drain: 1/4" NPT, BSPT or BSPP

(refer to ordering information for

complete details)

Shell O-rings: FEP Encapsulated Fluorocarbon

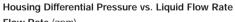
Elastomer, Silicone Elastomer, Fluorocarbon Elastomer, Nitrile, Ethylene Propylene, Ethylene Propylene for Steam Service

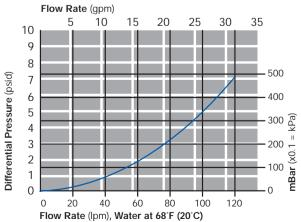


Bracket Option:

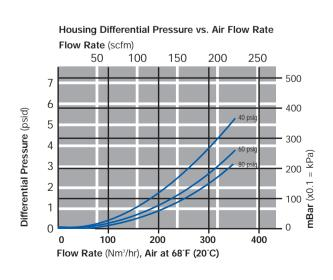
Stainless steel brackets are available as a standard option.

- 1 Fully vacuum rated.
- ² For continuous steam service.





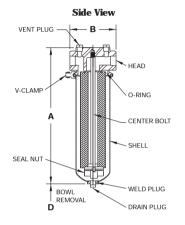
For liquids other than water, multiply differential pressure by specific gravity.



Dimensional Data

| Model | Flow ³ | Dimensions | | | | Volume | Weight Empty | |
|--------|-------------------|-------------|----------|----------|------------|----------|-----------------|----------------|
| | Rate | A | В | С | D | _ | Threaded Nozzle | Flanged Nozzle |
| | (gpm/lpm) | in/mm | in/mm | in/mm | in/mm | Gal/L | lbs/Kg | lbs/Kg |
| IDLD01 | 1/3.78 | 5.81/147.57 | 4.81/122 | 9.81/250 | 3.75/95.25 | 0.41/.15 | 4.5/2.0 | |
| IDLD04 | 4/15 | 8/203 | 4.81/122 | 9.81/250 | 6/153 | 0.11/0.4 | 5.1/2.3 | 11.9/5.4 |
| IDLD1 | 10/38 | 14.25/362 | 4.81/122 | 9.81/250 | 12.63/321 | 0.34/1.3 | 5.7/2.6 | 12.5/5.7 |
| IDLD2 | 20/76 | 24.25/516 | 4.81/122 | 9.81/250 | 22.5/572 | 0.74/2.8 | 6.7/3 | 13.5/6.1 |
| IDLD3 | 30/114 | 34.25/870 | 4.81/122 | 9.81/250 | 32.38/822 | 1.14/4.3 | 7.7/3.5 | 14.5/6.6 |
| IDL101 | 1/3.78 | 5.81/147.57 | 4.81/122 | 9.81/250 | 3.75/95.25 | 0.41/.15 | 4.5/2.0 | |
| IDL104 | 4/15 | 8/203 | 4.81/122 | 9.81/250 | 6/153 | 0.11/0.4 | 5.1/2.3 | 11.9/5.4 |
| IDL11 | 10/38 | 14.25/362 | 4.81/122 | 9.81/250 | 12.63/321 | 0.34/1.3 | 5.7/2.6 | 12.5/5.7 |
| IDL12 | 20/76 | 24.25/516 | 4.81/122 | 9.81/250 | 22.5/572 | 0.74/2.8 | 6.7/3 | 13.5/6.1 |
| IDL13 | 30/114 | 34.25/870 | 4.81/122 | 9.81/250 | 32.38/822 | 1.14/4.3 | 7.7/3.5 | 14.5/6.6 |

³ - Dependent on inlet/outlet selection.



Optional Mounting Bracket



Part Numbers/Ordering Information

IDL ■ • G • ▼ ■ (e.g., IDL D 04 G N12 C2 H13)

| D 1 | DOE/RF V-band 1001 V-band |
|--------|---|
| Code | Bowl Length |
| 01 | 1" (available in N16 and B16 option only) |

Cartridge Style

Code

04 1

2

3

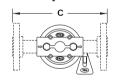
| Ton | View |
|-----|------|

4"

10"

20'

30'



| Code | Inlet/Outlet And Vent/Drain Size |
|------|-------------------------------------|
| N12 | 34" NPT/14" NPT |
| N16 | 1" NPT/¼" NPT |
| B12 | ¾" BSPT/¼" BSPT |
| B16 | 1" BSPT/¼" BSPT |
| B17 | 1" ANSI Flange/¼" BSPT |
| N17 | 1" ANSI Flange/¼" NPT |
| P17 | 1" ANSI Flange/¼" BSPP |
| P19 | 1" BSPP/¼" BSPP |
| B35 | 1" BS4504 Flange/¼" BSPT |
| P35 | 1" BS4504 Flange/¼" BSPP |

| Code | Housing Options |
|-------|----------------------------|
| Blank | Blank |
| C2 | Passivated |
| C9 | Cleaned For Oxygen Service |
| | · |

| Code | Seal Materials |
|------|---|
| Н | Fluorocarbon Elastomer |
| H1 | FEP Encapsulated Fluorocarbon Elastomer |
| H4 | Silicone |
| H13 | Nitrile |
| J | Ethylene Propylene |
| J7 | Ethylene Propylene for Continuous Steam Service |



25 Harbor Park Drive Port Washington, NY 11050 +1 516 484 3600 telephone

+1 888 873 7255 toll free US

Portsmouth - UK +44 (0)23 9230 3303 telephone +44 (0)23 9230 2507 fax BioPharmUK@europe.pall.com e-mail processuk@pall.com e-mail

Beijing - China +86 10 87696388 telephone +86 10 87691787 fax pcnhsginfo@pall.com e-mail

Visit us on the Web at www.pall.com

Pall Corporation has offices and plants throughout the world. For Pall representatives in your area, please go to www.pall.com/contact.

Please contact Pall Corporation for product applicability to specific National legislation and/or Regional Regulatory requirements for water and food contact use.

Because of technological developments related to the products, systems, and/or services described herein, the data and procedures are subject to change without notice. Please consult your Pall representative or visit www.pall.com to verify that this information remains

© Copyright 2009, Pall Corporation. Pall, and PALL are trademarks of Pall Corporation. ® Indicates a Pall trademark registered in the USA. Filtration. Separation. Solution.sm is a service mark of Pall Corporation.